
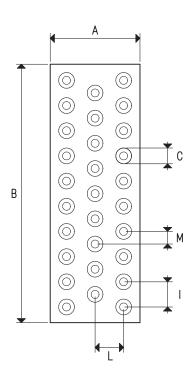
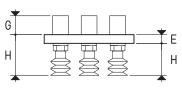
VACUUM CUP SUCTION PLATES WITH SHUT-OFF VALVES PVE FOR OCTOPUS GRIPPING BARS

The suction plates described on this page are the same as the previously described PY and P2V, but with the addition of shut-off valves inserted in each vacuum cup support connection. In absence of an object to grip or in case of a defective grip of the cup, the shut-off valves automatically close the suction inlet, thus preventing the level of vacuum from decreasing on the other gripping vacuum cups. This feature reduces the vacuum generator flow rate compared to standard OCTOPUS gripping bars with calibrated holes, to the benefit of energy savings. Their particular shape of our shut-off valves allows the use of the gripping surfaces in any position.







| Item | Force Kg | A | В | C Ø | E | F | G | Н | ı | L | M | Vacuum cup example \ item | Valves and vacuum cups No. | Weight Kg |
|------------|--------------------|-----|------|--------|----|----|----|----|----|----|----|---------------------------|-----------------------------------|---------------------|
| PVE 08 60 | 35.3 | 80 | 600 | 18 | 10 | 36 | 18 | 46 | 30 | 20 | 15 | 01 18 29 | 56 | 1.96 |
| PVE 08 80 | 48.5 | 80 | 800 | 18 | 10 | 36 | 18 | 46 | 30 | 20 | 15 | 01 18 29 | 77 | 2.61 |
| PVE 08 100 | 59.9 | 80 | 1000 | 18 | 10 | 36 | 18 | 46 | 30 | 20 | 15 | 01 18 29 | 95 | 2.91 |
| PVE 08 120 | 73.0 | 80 | 1200 | 18 | 10 | 36 | 18 | 46 | 30 | 20 | 15 | 01 18 29 | 116 | 3.28 |
| PVE 12 40 | 20.8 | 120 | 400 | 18 | 10 | 36 | 18 | 46 | 34 | 35 | | 01 18 29 | 33 | 2.35 |
| PVE 12 60 | 34.0 | 120 | 600 | 18 | 10 | 36 | 18 | 46 | 40 | 25 | 20 | 01 18 29 | 54 | 2.93 |
| PVE 12 80 | 46.6 | 120 | 800 | 18 | 10 | 36 | 18 | 46 | 40 | 25 | 20 | 01 18 29 | 74 | 3.92 |
| PVE 12 100 | 59.2 | 120 | 1000 | 18 | 10 | 36 | 18 | 46 | 40 | 25 | 20 | 01 18 29 | 94 | 4.89 |
| PVE 12 120 | 71.8 | 120 | 1200 | 18 | 10 | 36 | 18 | 46 | 40 | 25 | 20 | 01 18 29 | 114 | 5.88 |
| PVE 12 140 | 84.4 | 120 | 1400 | 18 | 10 | 36 | 18 | 46 | 40 | 25 | 20 | 01 18 29 | 134 | 7.05 |

NOTE: The code PVE . . . only identifies the suction plate with the relative supports for the vacuum cups screwed onto it and the built-in shut-off valves. The vacuum cups indicated in the table or those chosen freely are not included with the suction plate and therefore must be ordered separately.

9

inch =
$$\frac{mm}{25.4}$$
; pounds = $\frac{g}{453.6}$ = $\frac{Kg}{0.4536}$