FITTINGS CAPS AND NYLON SEALS

The fittings described on this page are particularly suitable for connecting vacuum cup holders to their manifolds and in all those cases that require a connection to vacuum sources via smooth flexible hoses with internal diameters of 4, 6 and 9 mm, which is the maximum allowed for a vacuum hose with no internal reinforcement.

These are semi-rapid fittings. The hose is fixed by manually screwing the reeded bush with no need for keys.

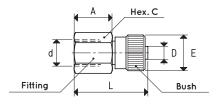
The threaded connections are male or female, according to the requirements. The range is completed by L and T-type fittings and caps with O-rings.

The fittings are a available in practical 10 or 50-piece packages and are supplied with their nylon seal.



MALE FITTING

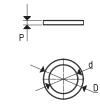
ltem	d Ø	A	В	C	D Ø int. hose	Е Ø	L	Fitting material	Bush material	Weight g
RM M5 RM 1/8" RM 1/4"	M5 G1/8" G1/4"	5.0 7.0 8.5	3.5 4.5 5.0	10 14 17	4 4 6	10 13 15	19.5 24.5 27.0	tropicalised iron anodised aluminium anodised aluminium	anodised aluminium anodised aluminium anodised aluminium	6 6 10
RM 3/8"	G3/8"	10.5	5.0	19	9	20	32.5	anodised aluminium	anodised aluminium	18





FEMALE EITTING

FEMALE FITTIN	0								
ltem	d Ø	A	С	D Ø int. hose	E Ø	L	Fitting material	Bush material	Weight g
RF 1/8"	G1/8″	14	14	4	13	27.0	anodised aluminium	anodised aluminium	8
RF 1/4" RF 3/8"	G1/4" G3/8"	16 20	17 19	6 9	15 20	30.0 32.5	anodised aluminium anodised aluminium	anodised aluminium anodised aluminium	12 16



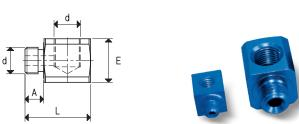


Item	d Ø	D Ø	Р	Material	Weight g
GN M5	M5	8.5	1.0	nylon	0.1
GN 1/8"	G1/8"	14.0	1.0	nylon	0.1
GN 1/4"	G1/4"	17.5	1.5	nylon	0.2
GN 3/8"	G3/8"	22.0	1.5	nylon	0.3
GN 1/2"	G1/2"	27.0	1.5	nylon	0.4

6

3D drawings are available on vuototecnica.net

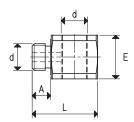
3D drawings are available on vuototecnica.net





L-FI	TTING	

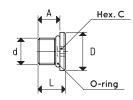
ltem	d Ø	A	E	L	Fitting material	Weight g
RL M5	M5	4.5	10	15.0	anodised aluminium	2
RL 1/8"	G1/8"	7.0	16	24.0	anodised aluminium	10
RL 1/4"	G1/4"	9.0	22	30.0	anodised aluminium	22
RL 3/8"	G3/8"	11.0	25	32.5	anodised aluminium	30





T-FITTING

ltem	d Ø	A	Е	L	Fitting material	Weight g
RT M5	M5	4.5	10	15.0	anodised aluminium	1
RT 1/8"	G1/8"	7.0	16	24.0	anodised aluminium	9
RT 1/4"	G1/4"	9.0	22	30.0	anodised aluminium	21
RT 3/8"	G3/8"	11.0	25	32.5	anodised aluminium	29





CAP WITH O-RING

ltem	d Ø	Α	C	D Ø	L	Fitting material	Weight g
00 15 291	M5	4	2.5	8	6.5	nickel-plated brass	1
00 11 44	G1/8"	7	3.0	15	9.5	nickel-plated brass	6
00 11 06	G1/4"	8	6.0	18	11.0	nickel-plated brass	10
00 18 33	G3/8"	9	8.0	21	12.5	nickel-plated brass	18
00 15 273	G1/2"	11	10.0	26	14.5	nickel-plated brass	21

inch = $\frac{mm}{25.4}$; pounds = $\frac{g}{453.6}$ = $\frac{Kg}{0.4536}$

6